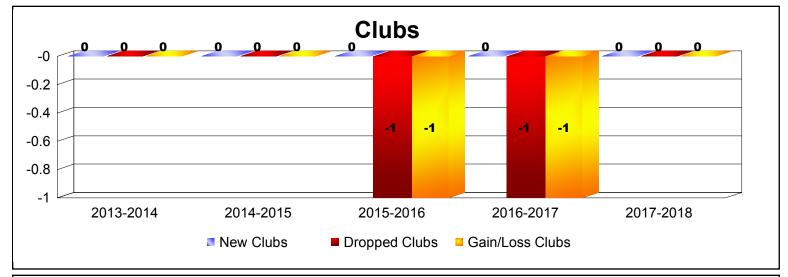
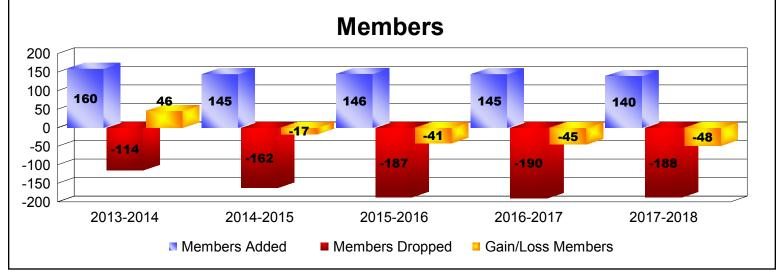
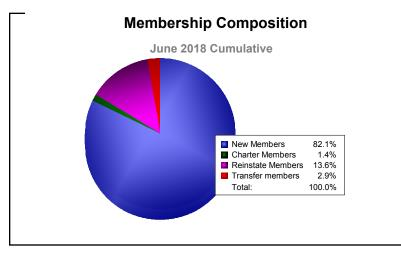
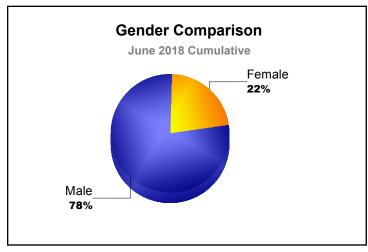
District 27 E2 As of June 2018 Cumulative

Year	New Clubs	Dropped Clubs	Gain/ Loss Clubs	New Members	Charter Members	Reinstate Members	Transfer Members	Total Member Added	Total Members Dropped	Gain/ Loss Members
2013-2014	0	0	0	149	0	1	10	160	-114	46
2014-2015	0	0	0	125	0	12	8	145	-162	-17
2015-2016	0	-1	-1	137	0	7	2	146	-187	-41
2016-2017	0	-1	-1	135	0	3	7	145	-190	-45
2017-2018	0	0	0	115	2	19	4	140	-188	-48
Average	0	0	0	132	0	8	6	147	-168	-21









MBR0065 Page 1 of 1 8/27/2018 9:21:28AM